











Do you like ice creams? You can draw them in three steps.











Here we show you six different types, but there are many more fairies' specialities: Mandarin, walnut, cream and honey, melon, cinnamon meringue...







Fairies change size when they need to. Sometimes, they are as small as butterflies.





38














Then they blend in with them. You have to be very attentive!



The Flower Fairy

We start with three geometrical shapes. 2 The blouse, skirt and sleeves are triangular.

Now we outline the hair, the neck, the arms and the hands.

3

54



